

A BRIEF REPORT TO STUDY RISK ASSESMENT OF CKD IN TYPE-II DIABETIC AND HYPERTENSIVE PATIENTS

Anil Kumar Mallekedi¹, Nikhilesh Andhi³, Rohitha botla²

Department of Clinical Pharmacy Practice, Samskruti College of Pharmacy, JNTU, Hyderabad, Telangana, INDIA.

Corresponding Author: Dr. Nikhilesh Andhi Assistant professor, Department of Clinical Pharmacy Practice, Samskruti College of Pharmacy, Kondapur, Ghatkesar Medchal District, Telangana-501301, INDIA

Article DOI: https://doi.org/10.36713/epra11005 DOI No: 10.36713/epra11005

ABSTRACT

Chronic kidney disease (CKD) is a long-term pathological condition with loss of function over several months to years. In the present study the CKD risk assessment in diabetic, hypertension is assessed using CKD assessment questionnaire, GFR and other biochemical parameters. In the present study 1270 patients were identified with risk of CKD in which 250 patients were dropped due to various reasons, 1020 patients data was studied and analyzed as per our objectives. The findings suggest that the CKD risk is more in elder patients than younger patients with diabetics and hypertension. Females are at more risk to CKD when compared to males. When BMI was analyzed the Female Obese patients are 90% significant risk to CKD followed by obese male. 95% significant risk was observed for CKD in house wives, Govt employees followed by Private employees with sedentary life style. Family history of CKD in diabetic and hypertension was analyzed then there is no significant difference among them. When education status was analyzed in hypertension and diabetes patients then there is no significant difference among them. when GFR was analyzed then 95% significant risk was observed in stage-1 vs stage-3A, 95% significant risk was observed in stage-1 vs stage-3B and 99% significant risk was observed between stage-1 Vs stage-5. It is concluded that increased age are at more risk, in Gender Females are more risk than males, in BMI higher BMI are more risk, Family history was Independent, in Occupation house wives are more risk , in GFR – Stage 5 are more risk and in Social history was Independent. **KEY WORDS:** Age, Gender, BMI, GFR, Social history, family history, Occupation

INTRODUCTION

Chronic kidney disease (CKD) is a progressive loss of function over several months to years, characterized by gradual replacement of normal kidney architecture with interstitial fibrosis¹. CKD is categorized by the level of kidney function, based on glomerular filtration rate (GFR), into stages 1 to 5, with each increasing number indicating a more advanced stage of the disease, as defined by a declining GFR. This classification system from the National Kidney Foundation's Kidney Dialysis Outcomes and Quality Initiative (K/DOQI) also accounts for structural evidence of kidney damage. CKD stage 5, previously referred to as end-stage renal disease (ESRD), occurs when the GFR falls below 15 mL/min per 1.73 m2 body surface area. The patient with stage 5 CKD requiring chronic dialysis or renal transplantation for relief of uremic symptoms is said to have ESRD².

About one in ten people have chronic kidney disease. African Americans, American Indians, Hispanics, and South Asians, particularly those from Pakistan, Sri Lanka, Bangladesh, and India, are at high risk of developing CKD. African Americans are at greater risk due to a prevalence of hypertension among them. As an example, 37% of End Stage Kidney Disease cases in African Americans can be attributed to high blood pressure, compared with 19% among Caucasians³. People with high blood pressure and diabetes are also at high risk of suffering from CKD than those people without these underlying conditions. About one of five adults with hypertension

SJIF Impact Factor 2022: 8.197 | ISI I.F. Value: 1.241 | Journal DOI: 10.36713/epra2016 ISSN: 2455-7838(Online) **EPRA International Journal of Research and Development (IJRD)** - Peer Reviewed Journal

Volume: 7 | Issue: 8 | August 2022

and one of three adults with diabetes have CKD. Other health conditions that may lead to CKD are obesity, high cholesterol, afamily history of the disease, lupus, and other forms of cardiovascular diseases. Chronic kidney disease was the cause of 956,000 deaths globally in 2013, up from 409,000 deaths in 1990⁴. In Canada 1.9 to 2.3 million people were estimated to have CKD in 2008⁵. The U.S. Centers for Disease Control and Prevention found that CKD affected an estimated 16.8% of U.S. adults aged 20 years and older in the period from 1999 to 2004⁶.UK estimates suggested that in 2007 8.8% of the population of Great Britain and Northern Ireland had symptomatic CKD⁷.

CKD development and progression is insidious. Patients with stage 1 or 2 CKD usually do not have symptoms or metabolic derangements seen with stages 3 to 5, such as anemia, secondary hyperparathyroidism, cardiovascular disease, malnutrition, and fluid kidney function deteriorates⁸. Uremic electrolyte abnormalities that are more common as symptoms and (fatigue, weakness, shortness of breath, mental confusion, nausea, vomiting, bleeding, and anorexia) are generally absent in stages1 and 2, minimal during stages 3 and 4, and common in patients with stage 5 CKD who may also experience itching, cold intolerance, weight gain, and peripheral neuropathies⁹

Susceptibility factors increase the risk for kidney disease but do not directly cause kidney damage. Susceptibility factors include advanced age, reduced kidney mass and low birth weight, racial or ethnic minority, family history, low income or education, systemic inflammation, and dyslipidemia. Initiation factors initiate kidney damage and can be modified by drug therapy¹⁰. Initiation factors include diabetes mellitus, hypertension, autoimmune disease, polycystic kidney disease, and drug toxicity. Progression factors hasten decline in kidney function after initiation of kidney damage¹¹. Progression factors include glycemia in diabetics, hypertension, proteinuria, and smoking. Most progressive nephropathies share a final common pathway to irreversible renal parenchymal damage and ESRD(Fig-1). Key pathway elements are loss of nephron mass, glomerular capillary hypertension, and proteinuria¹².

Angiotensins converting enzyme inhibitors (ACEIs) or angiotensin II receptor antagonists (ARBs) are used, as they have been found to slow the progression. They have also been found to reduce the risk of major cardiovascular events such as myocardial infarction, stroke, heart failure, and death from cardiovascular disease when compared to placebo in individuals with CKD¹³.

Low-protein, low-salt diet may result in slower progression of CKD and reduction in proteinuria as well as controlling symptoms of advanced CKD to delay dialysis start¹⁴. At stage 5 CKD, renal replacement therapy is usually required, in the form of either dialysis or a transplant 15 .

RISK FACTORS

DIABETES MELLITUS: It is a leading cause of CKD and ESRD in both developed and developing countries¹⁶. Mechanism that lead to kidney disease in diabetes include hyperfiltration injury, advanced glycosylation end products, reactive oxygen species. At the molecular level, numerous cytokines, growth factors and hormones such as transforming growth factor-beta and angiotensin II cause pathologic changes associated with diabetic nephropathy¹⁷. Eight percent of new patients with type 2 DM already have proteinuria at diagnosis. After the onset of proteinuria, the subsequent 10-year risk of progressive CKD is 11%¹⁸. Thus, about half of those with type 2 DM will develop nephropathy and 10% of these individuals will experience progressive loss of renal function¹⁹.

HYPERTENSION: Hypertension has long been a defined risk factor for both CKD and ESRD, and accounts for 27% of all ESRD patients in the United States and 28% of hemodialysis patients in Turkey²⁰. Systemic hypertension is transmitted to intraglomerular capillary pressure leading to glomerulosclerosis and loss of kidney function; thus variable risk of impaired renal function has been reported among hypertensive patients²¹. According to the MRFIT study, adjusted relative risk of reaching ESRD was 1.9 for high normal blood pressure,

For stage I, 6.0 for stage II, 11.2 for stage III, and 22.1 for stage IV hypertension²².

The main objectives of the study are designed to predict chronic kidney disease in hypertension and diabetic patients go through biochemical, other physical examination at regular intervals, and assess the risk of developing CKD in patients with hypertension and diabetes.

MATERIALS AND METHODS

A Prospective observational study was conducted at nephro, general medicine and surgery department in, a tertiary care hospital for a period of 18 months June(2020) to December (2021).

The data was collected from general medicine and surgery department by interviewing the patients or care providers. The data collection format was verified and authenticated by the hospital preceptors for the study. The data collection form mainly contains the demographic details of the patient and diagnosis {biochemical parameters and physical examination}, UNC Kidney Centre screening tool - Questionnaires. Study involved 1270 subjects.



SJIF Impact Factor 2022: 8.197 | ISI I.F. Value: 1.241 | Journal DOI: 10.36713/epra2016 ISSN: 2455-7838(Online) EPRA International Journal of Research and Development (IJRD) Volume: 7 | Issue: 8 | August 2022 - Peer Reviewed Journal

Statistical Analysis: Descriptive statistics was done by using one way ANOVA by Bonferroni's Multiple Comparison Test to determine mean and standard deviation of collected data.

RESULTS

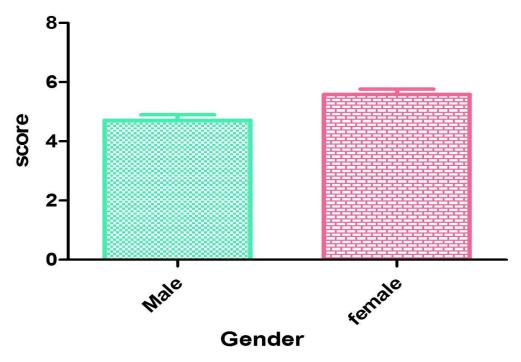
In the present study 1270 patients were involved in which 250 patients were dropped due to various reasons, 1020 patients data were studied and analyzed as per our objectives. As statistical analysis of the collected data was done by using one way ANOVA by Bonferroni's Multiple Comparison Test the resulted graphs /figures were obtained as per this test. TABLE -1 indicates socio demographic background which includes standard deviation mean, score difference and CKD risk in various parameters as considered in our study .FIGURE -1 describes the gender wise score of CKD assessment here, the significance score difference was observed between various age groups as show respectively male Vs female was 95% significant. This shows the risk of CKD in diabetic & hypertension is gender dependent. Male patients are at less risk factor when compared to female patients. While FIGURE-2 express the age wise score of CKD assessment were, The significance score difference was observed between various age groups considered as 41-45 vs 46-50 was 90% : 41-45 vs 51-55 was 95% and in 41-45 Vs 56-60 & 61-65 was 99% significant. This indicates the risk of CKD in diabetic & hypertension is age dependent. Low age patients are at less risk factor when compared to higher age patients. The BMI wise score of CKD assessment score is seen in FIGURE-3. The significance score difference was observed between various age groups taken as Female Obese Vs Male Normal was 90%, which concludes the risk of CKD in diabetic & hypertension is BMI dependent. Normal patients are at less risk factor when compared to higher BMI patients. In case of Family history wise score of CKD assessment, the significance score difference was observed between various groups as show respectively are not significant. To sum up the risk of CKD in diabetic & hypertension is family history is independent as shown in FIGURE-4. Further more social history wise score of CKD assessment observed through FIGURE-5. Whereas significance score difference observed between various groups was not significant. Hence the risk of CKD in diabetic & hypertension is social history is independent.

However GFR wise score of CKD assessment by means of **FIGURE-6** shows that the significance score difference was observed between various groups as Stage 1 vs stage 3A was 95%, Stage 1 vs stage 3b was 95%, Stage 1 vs Stage 5 was 99% and Stage 1 vs stage 4 was 95% significant. Thus the risk of CKD in diabetic & hypertension is age dependent. Patients with decrease in GFR are at higher risk factor when compared to higher age patients.

FIGURE-7 notes occupation wise score of CKD assessment. Here the significance score difference was observed between various age groups like farmer vs private employee was 95%, Govt employee vs private employee was 90% and private employee vs house wife was 95% significance. Therefore the risk of CKD in diabetic & hypertension is occupation dependent. Patients who are house wife's are at higher risk factor when compared to other patients. Finally **FIGURE -8** express Education status wise score of CKD assessment were significance score difference was observed between various groups was not significant. This shows the risk of CKD in diabetic & hypertension is education status is independent.



CKD Assessement Score based on Gender



Socio Demo	Sub Category		Mean And Standard	Score Difference	CKD Risk In DM
Category			deviation		And HTN
Gender	Male		4.7 ±0.183	Significant	Dependent
	Female		5.58±0.183		
Age	41-45		3.27±0.46	Significant	Dependent
	46-50		4.70±0.311		
51-55		5	5.44±0.259		
	56-60		5.41±0.117	-	
	61-65		5.79±0.300		
BMI	Male	Normal	4.63±0.249	Significant	Dependent
		Obese	4.84±0.279		
		Lean	5.00±0.01		
	Female	Normal	5.29±0.240		
		Obese	6.00±0.226		
		Lean	7.00±0.01		
GFR	Stage-1		3.86±0.329	Significant	Dependent
	Stage-2		4.86±0.229		
	Stage-3A		4.86±0.229		
	Stage-3B Stage-4 Stage-5		5.45±0.303		
			5.91±0.285		
			7.25±0.250		

FIGURE-1 CKD ASSESSMENT SCORE BASED ON GENDER



SJIF Impact Factor 2022: 8.197 | ISI I.F. Value: 1.241 | Journal DOI: 10.36713/epra2016 ISSN: 2455-7838(Online) EPRA International Journal of Research and Development (IJRD) Volume: 7 | Issue: 8 | August 2022 - Peer Reviewed Journal

Family	Father	5.54 ± 0.475	Not significant	Independent
history	Brother	6.00 ± 1.00		
	Husband	6.00 ± 0.001		
	Father and brother	$6.50{\pm}0.500$		
Social	Alcoholic	$5.54 {\pm} 0.184$	Not significant	Independent
history	Smoker	$6.00{\pm}0.447$		
	Toddy	$6.00{\pm}0.262$		
	Alcoholic and smoker	6.50 ± 0.239		
Occupational	Farmer	5.27±0.001	Significant	Dependent
	Govt Employee	5.46 ± 1.00		
	Pvt Employee	4.19 ± 0.00		
	Housewife's	5.71 ± 0.500		
Educational	Illiterate	5.30±0.291	Not significant	Independent
	Primary	5.03±0.244		
	Secondary	4.58±0.417		
	Intermediate	5.75±0.629		
	Degree	4.15±0.406		

TABLE-1: Sociodemographics Details

CKD Assessement Score based on Age

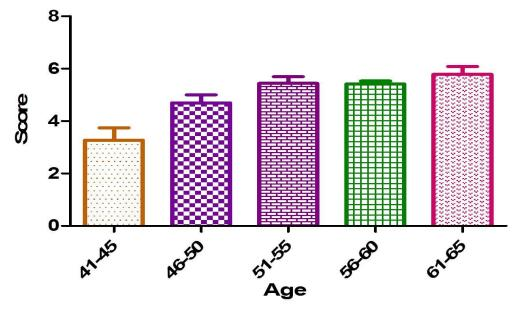


FIGURE-2 CKD ASSESSMENT SCORE BASED ON AGE



CKD Assessement Score based on BMI

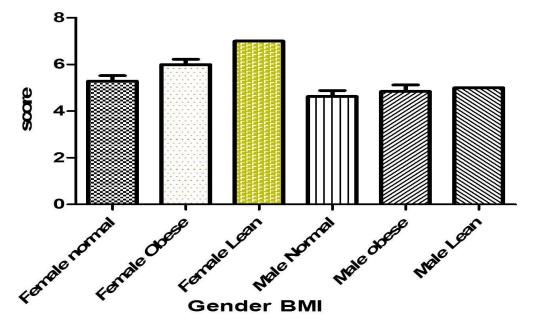


FIGURE-3 CKD ASSESSMENT SCORE BASED ON BMI

CKD Assessement Score based on Family History

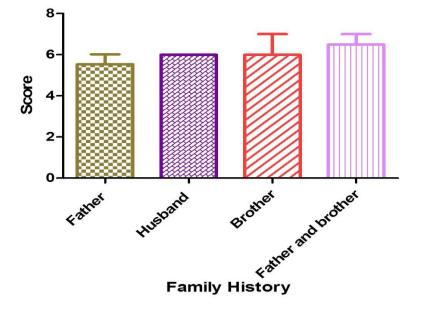
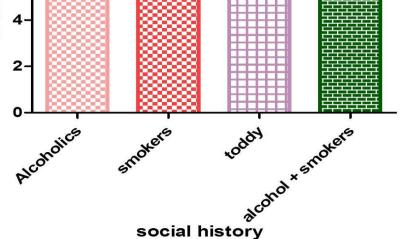


FIGURE-4 CKD ASSESSMENT SCORE BASED ON FAMILY HISTORY



8. 6 score 4



CKD Assessement Score based on Social history

FIGURE-5 CKD ASSESSMENT SCORE BASED ON SOCIAL HISTORY

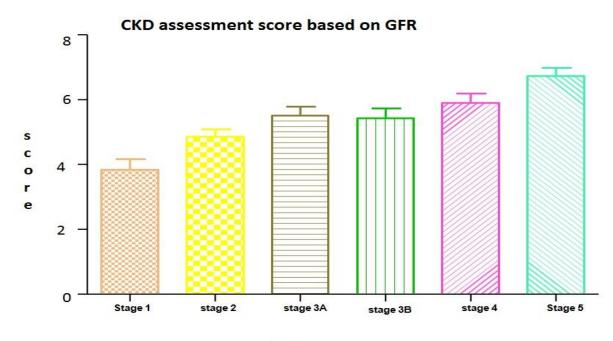
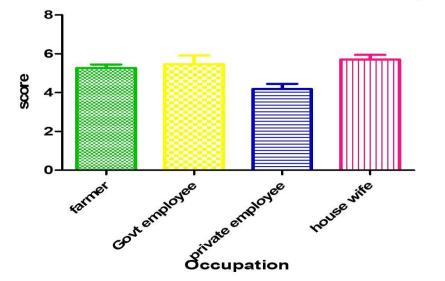




FIGURE-6 CKD ASSESSMENT SCORE BASED ON GFR





CKD Assessement Score based on Occupation

FIGURE- 7 CKD ASSESSMENT SCORE BASED ON OCCUPATION

CKD Assessement Score based on Education Status

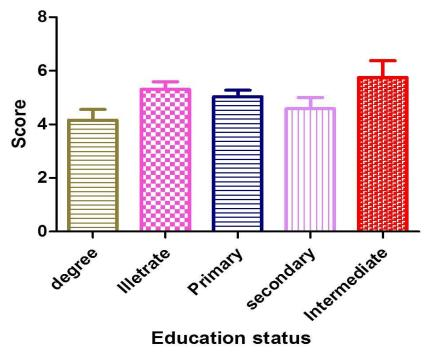


FIGURE-8 CKD ASSESSMENT SCORE BASED ON EDUCATION STATUS

SJIF Impact Factor 2022: 8.197 | ISI I.F. Value: 1.241 | Journal DOI: 10.36713/epra2016 ISSN: 2455-7838(Online) EPRA International Journal of Research and Development (IJRD)

Volume: 7 | Issue: 8 | August 2022 - Peer Reviewed Journal

DISCUSSION

"An Observational study For Risk Assessment Of CKD In Type-II Diabetic And Hypertensive Patients ", was conducted in a tertiary care hospital considering patients from nephro, general medicine and surgery department. The data was collected for 1270 patients using data collection forms.

Gender wise score of CKD assessment states the risk in diabetic & hypertension is gender dependent. Male patients are at less risk factor when compared to female patients. Whereas the study conducted by $Po-Ya^{23}$ Chang determined sex-specific prediction models for risk factors for renal progression. Moreover, we revealed proteinuria as the most crucial risk factor for male patients and poor glycemic control as the crucial risk factor for female patients. Poor blood pressure control was a mutual risk factor for male and female patients.

The age wise score of CKD risk assessment in diabetic & hypertension is age dependent. Low age patients are at less risk factor when compared to higher age patients. As per the study conducted by Rumeyza Kazanciog lu^{24} Renal function decreases with age in both men and women. Among the elderly population, more than one-half of the subjects screened had CKD stages 3–5 (GFRo60 ml/min per 1.73m2) according to the National Kidney Foundation Kidney Disease Outcomes Quality Initiative (K/DOQI) guidelines²⁵. Thus, the elderly population is more prone to develop CKD after various renal insults as similar to our results.

According to the study conducted by Maria valeria pavan²⁶. One of the strongest yet modifiable risk factors for ESRD in the twenty-first century is obesity. Glomerular hypertrophy and hyper filtration may accelerate kidney injury by increasing capillary wall tension of the glomeruli and decreasing podocyte density. Obesity may contribute to the pathogenesis of kidney damage through inflammation, oxidative stress, endothelial dysfunction, prothrombiotic state, hypervolemia, and adipokine derangements²⁷. Infact our study BMI wise score of CKD risk in diabetic & hypertension is BMI dependent. Normal patients are at less risk factor when compared to higher age patients.

The Family history wise score of CKD e risk in diabetic & hypertension is family history is independent. However study performed by Dept of nephrology²⁸ mostly father diabetic patient may also have diabetes which may be predisposing factor of CKD. In social history wise score of CKD assessment score were not significant. This shows the risk of CKD in diabetic & hypertension is social history is independent. But study conducted by McClellan WM²⁹, Smoking can increase the CKD risk through pro inflammatory state, oxidative stress, prothrombotic shift, endothelial dysfunction, glomerulosclerosis and tubular atrophy.18 In a study where 7476 non diabetic participants were enrolled, smoking 420 cigarettes per day increased the risk of CKD.22 In another study, each additional five smoked cigarettes per day was associated with an increase in serum creatinine 40.3 mg/dl by 31%³⁰.

GFR wise score of CKD assessment in diabetic & hypertension is age dependent. Patients with decrease in GFR are at higher risk factor when compared to higher age patients. Occupation wise score of CKD risk assessment in diabetic & hypertension is occupation dependent. Patients who are house wives are at higher risk factor when compared to other patients.

Education status wise score of CKD assessment were not significant. Thus the risk of CKD in diabetic & hypertension is education status is independent. Even though the study conducted $GramsME^{31}$ et al by said that illiterate are at more risk of CKD than other individuals.

CONCLUSION

Chronic kidney disease (**CKD**), also called as chronic kidney failure, means a gradual loss of kidney function over time, i.e. it has lasting damage to kidneys that can get worse over time. If the damage is severe, kidneys may stop working. This is called kidney failure and it means there is need for dialysis or a kidney transplant.

CKD is when kidneys are damaged and lose their ability to filter waste and fluid out of blood. Waste can build up in body and harm your health of individual. Kidney failure or end-stage renal disease (ESRD) is when kidneys have stopped working well enough for individual to survive without dialysis or a kidney transplant.

On the whole In order to assess the risk factors in patients with diabetes and hypertension, A prospective observational study has been initiated, thus a total of 1270 cases have been enrolled out of which 1020 were selected into the study were factors like Age, Gender, BMI, Family history, Social history, occupation, GFR were used to assess the risk factor. Both males and females of different age groups have been observed through the study, which concluded that

Age - risk of CKD gradually increasing with age. Gender - Females are at more risk than males. BMI - Higher BMI is risky. Occupation - house wives are more in risk. GFR - Stage 5 are at higher risk, where as factors like family history, social history and educational status are independent in risk assessment.

 SJIF Impact Factor 2022: 8.197 | ISI I.F. Value: 1.241 | Journal DOI: 10.36713/epra2016
 ISSN: 2455-7838(Online)

 EPRA International Journal of Research and Development (IJRD)

Volume: 7 | Issue: 8 | August 2022 - Peer Reviewed Journal

REFERENCE

- 1. Robbins basic pathology(9th ed) 2013. Philadelphia, Saunders; Pg541-542.
- Appel LJ, Wright JT, Greene T, Kusek JW, Lewis JB, Wang X, Lipkowitz MS, Norris KC, Bakris GL, Rahman M, Contreras G, Rostand SG, Kopple JD, Gabbai FB, Schulman GI, Gassman JJ, Charleston J, Agodoa LY (April 2008). "Long-term effects of renin–angiotensin systemblocking therapy and a low blood pressure goal on progression of hypertensive chronickidneydisease in <u>AfricanAmericans</u>". Arch.Intern.Med. 168 (8):839. doi:10.1001/archinte.168.8.832. P MC 3870204
- 3. GBD 2013 Mortality and Causes of Death, Collaborators (17 December 2014). "Global, regional, and national age-sex specific allcause and cause-specific mortality for 240 causes of death, 1990–2013: a systematic analysis for the Global Burden of Disease Study2013". Lancet. 385 (9963):117–71. Doi:10.1016/S0140-6736(14)61682-2
- Levin A, Hemmelgarn B, Culleton B, Tobe S, McFarlane P, Ruzicka M, Burns K, Manns B, White C, Madore F, Moist L, Klarenbach S, Barrett B, Foley R, Jindal K, Senior P, Pannu N, Shurraw S, Akbari A, Cohn A, Reslerova M, Deved V, MendelssohnD, Nesrallah G, Kappel J, Tonelli M (November 2008). "Guidelines for the management of chronic kidney disease". CMAJ. 179 (11) :1154–62 doi:10.1503/cmaj.080351. PMC 2582781.
- 5. Centers for Disease Control Prevention (CDC) (March 2007). "Prevalence of chronic kidney disease and associated risk factors—United States, 1999–2004". MMWR Morb.Mortal. Wkly. Rep. 56 (8): 161–65. PMID 17332726.
- 6. Morgan T (21 January 2009). "Chronic Kidney Disease (stages 3–5) prevalence estimates using data from the Neoerica study (2007)". Association of Public Health Observatories.
- Liao, Min-Tser; Sung, Chih-Chien; Hung, Kuo-Chin; Wu, Chia-Chao; Lo, Lan; Lu, Kuo-Cheng (2012). "Insulin Resistance in Patients with Chronic Kidney Disease". Journal of Biomedicine and Biotechnology. 2012:1–5.Doi:10.1155/2012/691369. PMC 3420350. PMID 22919275.
- 8. Kidney Failure". MedlinePlus. Retrieved 11 November 2017. KDIGO: Kidney Disease Improving Global Outcomes (August 2009). "KDIGO Clinical Practice Guideline for the Diagnosis, Evaluation, Prevention, and Treatment of Chronic KidneyDisease-Mineral and Bone Disorder (CKD-MBD)" (PDF). Kidney Int. 76(Suppl 113).
- 9. Johns Hopkins Medicine. Retrieved 18 December 2017. GBD 2015 Mortality and Causes of Death, Collaborators. (8 October 2016).
- "Global, regional, and national life expectancy, all-cause mortality, and cause-specific mortality for 249 causes of death, 1980-2015: a systematic analysis for the Global Burden of Disease Study 2015". Lancet. 388 (10053):1459–1544. doi:10.1016/s0140-6736(16)31012-1. PMC 5388903. PMID 27733281.
- Xie, X; Liu, Y; Perkovic, V; Li, X; Ninomiya, T; Hou, W; Zhao, N; Liu, L; Lv, J; Zhang, H; Wang, H (November 2015). "Renin–Angiotensin System Inhibitors and Kidney and Cardiovascular Outcomes in Patients with CKD: A Bayesian Network Meta-analysis of Randomized Clinical Trials". American Journal of Kidney Diseases (SystematicReview&Meta-Analysis).S0272-6386(15):01312–8. doi:10.1053/j.ajkd.2015.10.011. PMID 26597926.
- 12. Kalantar-Zadeh K, Fouque D (Nov 2, 2017). "Nutritional management of chronic kidney disease". N.Engl.J.Med. 377 (18):1765–1776. doi:10.1056/NEJMra1700312. PMID 29091561.
- 13. McClellan WM, Flanders WD. Risk factors for progressive chronic kidney disease. J Am Soc Nephrol 2003; 14: S65–S70.
- 14. Lea JP, Nicholas SB. Diabetes mellitus and hypertension: key risk factors for kidney disease. J Natl Med Assoc 2002; 94: 7S–15S.
- 15. Suleymanlar G, y`parmak MR, Seyahi N et al. Registry of the Nephrology Dialysis and Transplantation in Turkey (Registry-2011) Istanbul: Published by the Turkish Society of Nephrology, 2011.
- 16. Klag MJ, Whelton PK, Randall BL et al. Blood pressure and end stage renal disease in men. N Engl J Med 1996; 334: 13–18.
- 17. D. V. Nguyen, L. C. Shaw, and M. B. Grant, "Inflammation in the pathogenesis of microvascular complications in diabetes," Frontiers in Endocrinology, vol. 3, article 170, 2012.
- 18. Hu FB, Manson JE, Stampfer MJ, Colditz G, Liu S, Solomon CG, et al. Diet, lifestyle, and the risk of type 2 diabetes mellitus in women. N Engl J Med 2001 Sep;345(11):790-797.
- 19. Willi C, Bodenmann P, Ghali WA, Faris PD, Cornuz J. Active smoking and the risk of type 2 diabetes: a systematic review and metaanalysis. JAMA 2007 Dec;298(22):2654-2664.
- 20. Marchesi C, Paradis P, Schiffrin EL (July 2008). "Role of the renin–angiotensin system in vascular inflammation". Trends Pharmacol. Sci. 29 (7): 367–74.
- 21. Iseki K. Factors influencing the development of end-stage renal disease. Clin Exp Nephrol 2005; 9: 5–14.
- 22. Falodia J, Singla MK. CKD epidemiology and risk factors. Clin Queries Nephrol 2012; 1: 249–252.
- Chang PY, Chien LN, Lin YF, Wu MS, Chiu WT, Chiou HY. Risk factors of gender for renal progression in patients with early chronic kidney disease. Medicine (Baltimore). 2016 Jul;95(30):e4203. doi: 10.1097/MD.00000000004203. PMID: 27472690; PMCID: PMC5265827.
- 24. Kazancioğlu R. Risk factors for chronic kidney disease: an update. Kidney International Supplements. 2013;3(4):368–371. doi:10.1038/kisup.2013.79
- 25. Chang A, Kramer H. CKD progression: a risky business. Nephrol Dial Transplant 2012; 27: 2607–2609
- Almeida, Fernando Antonio de et al. Agregação familiar da doença renal crônica secundária à hipertensão arterial ou diabetes mellitus: estudo caso-controle. Ciência & Saúde Coletiva [online]. 2015, v. 20, n. 2 [Accessed 8 August 2022], pp. 471-478. ISSN 1678-4561. https://doi.org/10.1590/1413-81232015202.03572014.
- 27. Mirrakhimov, A.E. Obstructive sleep apnea and kidney disease: is there any direct link?. Sleep Breath 16, 1009–1016 (2012).

SJIF Impact Factor 2022: 8.197 ISI I.F. Value: 1.241 Journal DOI: 10.36713/epra2016 ISSN: 2455-7838(Online) **EPRA International Journal of Research and Development (IJRD)**

Volume: 7 | Issue: 8 | August 2022

- Peer Reviewed Journal

https://doi.org/10.1007/s11325-011-0624-8

- 28. Satko SG, Freedman BI. The importance of family history on the development of renal disease. Curr Opin Nephrol Hypertens. 2004 May;13(3):337-41. doi: 10.1097/00041552-200405000-00012. PMID: 15073494.
- 29. Song EY, McClellan WM, Mc Clellan A et al. Effect of community characteristics on familial clustering of end-stage renal disease. Am J Nephrol 2009; 30: 499-504
- 30. Nzerue CM, Demissachew H, Tucker JK. Race and kidney disease: role of social and environmental factors. J Natl Med Assoc 2002; 94:28S-38S.
- 31. Grams ME, Sang Y, Ballew SH, Gansevoort RT, Kimm H, Kovesdy CP, Naimark D, Oien C, Smith DH, Coresh J, Sarnak MJ, Stengel B, Tonelli M: CKD Prognosis Consortium, A Meta-analysis of the Association of Estimated GFR, Albuminuria, Age, Race, and Sex With Acute Kidney Injury. Am J Kidney Dis. 2015 Oct;66(4):591-601. doi: 10.1053/j.ajkd.2015.02.337. Epub 2015 May 2. PMID: 25943717; PMCID: PMC458418.